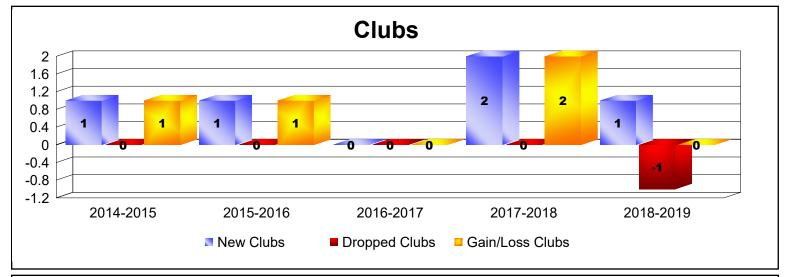
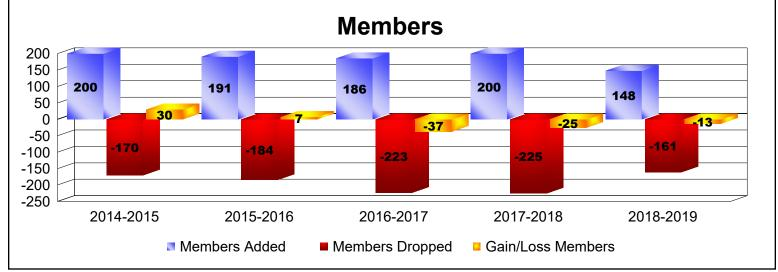
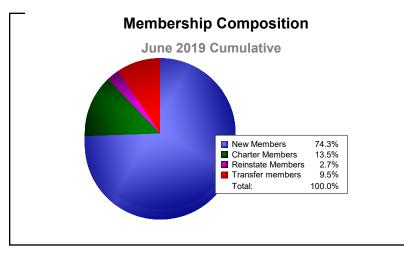
District 111 N

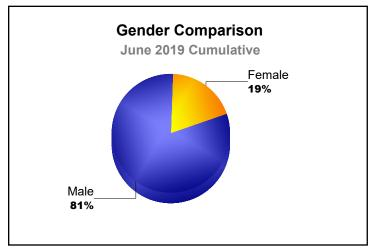
As of June 2019 Cumulative

Year	New Clubs	Dropped Clubs	Gain/ Loss Clubs	New Members	Charter Members	Reinstate Members	Transfer Members	Total Member Added	Total Members Dropped	Gain/ Loss Members
2014-2015	1	0	1	162	25	1	12	200	-170	30
2015-2016	1	0	1	145	25	7	14	191	-184	7
2016-2017	0	0	0	162	0	4	20	186	-223	-37
2017-2018	2	0	2	146	43	3	8	200	-225	-25
2018-2019	1	-1	0	110	20	4	14	148	-161	-13
Average	1	0	1	145	23	4	14	185	-193	-8









MBR0065 Page 1 of 1 10/23/2019 1:29:17PM